

Step 1: Create linkblue Account

If you have not already created your linkblue account, please do so at **newstudent.uky.edu**. You will create your username and password then continue to setting up your student email address.

For assistance setting up your linkblue account, please call UK ITS at 859-218-4357



Step 2 : Sign in to myUK

Go to myUK.uky.edu and sign in with the linkblue username and password that you created in the Account Manager.

Please note that Google Chrome and Mozilla Firefox are the only web browsers compatible with myUK. Using Safari, Internet Explorer or Microsoft Edge will lead to compatibility issues.





Sign in with your linkblue account

someone@example.com

Password

Sign in

Please login with your linkblue account and password. Can't access your Account?

NOTICE: This is the University of Kentucky computer system, which may be accessed and used only by authorized persons. Each user is responsible for adhering to the highest standard for ethical, responsible, and considerate use of technology resources. Under no circumstances can University technology resources be used for purposes that are illegal, unauthorized, or prohibited by law or University regulations, policies, procedures, or directives. Use of this service or any other University service is subject to Administrative Regulation (AR) 10:1.

For accessibility issues within the myUK portal, please contact ITS at 859-218-4357 or 218help@uky.edu

Step 3: Navigate to Orientation Registration



Within myUK, click:

- Student Services
 (Disregard the Not an Active Student note)
 - 2. Admissions
- 3. **BBN Orientation Registration** link

Step 4: Confirm and Agree

By checking these boxes, you acknowledge that you agree to the **UK Community Statement**, will meet with your advisor, and are aware of all parts of the BBN Orientation process.



University Orientation

Orientation Registration

Before proceeding, please check each of the following boxes to confirm you have read and agreed to each. After agreeing, you'll be able to register for orientation.

I have read the UK Community Statement at orientation.uky.edu/conduct and understand my obligations as a new member of the
University of Kentucky community.

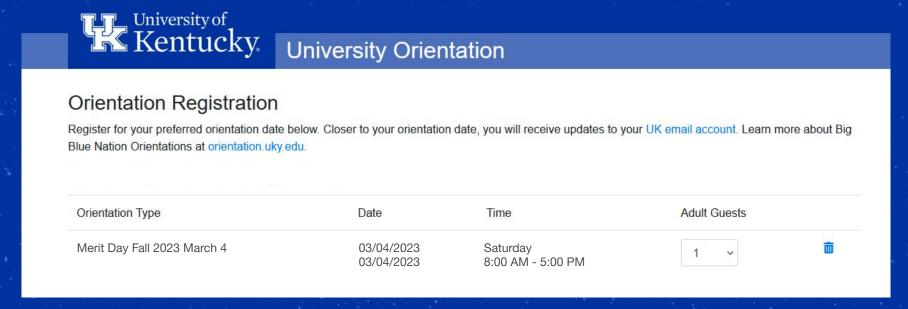
- I acknowledge that I will advise and register with my admitted college and major (as listed on my acceptance letter). If I wish to change my major, I will submit a request at least two weeks prior to orientation at orientation.uky.edu/major.
- I understand that my orientation will consist of multiple parts, including specific programming and academic advising, and that I will be required to complete items prior to my confirmed orientation date in order to register for courses. The full orientation checklist is available at orientation.uky.edu/checklist.

If you need to revisit the items above, visit orientation.uky.edu/checklist.

Continue

Step 5: Select Date

All available dates within the Merit Day selection process automatically correspond with your enrollment status (freshman, transfer, etc.), your academic term (e.g. fall) and your admitted college (e.g. Communication and Information).



Merit Day attendees: you will pay your tuition prepayment (\$125) and orientation fee (\$125) when selecting a Merit Day date to confirm your spot at Merit Day! Attending Merit Day replaces the need to later register for and attend a BBN Orientation in the summer.

You may bring up to two guests with you (\$30 fee required per guest).

Step 6: Add Optional Fees

You may have the opportunity to add adult guests to in-person orientations. This guest fee covers guest meals, parking, and programming. You also have the option to pre-purchase your Wildcard ID. By checking the box, you will be able to skip the line and get your card upon your arrival on campus.



University Orientation

Orientation Registration

Register for your preferred orientation date below. Closer to your orientation date, you will receive updates to your UK email account. Learn more about Big Blue Nation Orientations at orientation.uky.edu.

You are currently enrolled in the following conference.

Orientation Type	Date	Time	Adult Guests	
Merit Day Fall 2023 March 4	03/04/2023 03/04/2023	Saturday 8:00 AM - 6:00 PM	1 ~	Ī

Wildcard ID

Avoid the long lines to get your **Wildcard ID**. Submit your payment now, and your id will be ready for you to pick-up during your orientation. ID cost is \$20.00

- · Payments are non-refundable
- If you haven't submitted a photo please submit one via GET once the payment has processed
- Any questions please contact the ID office at 859-257-1378

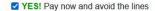




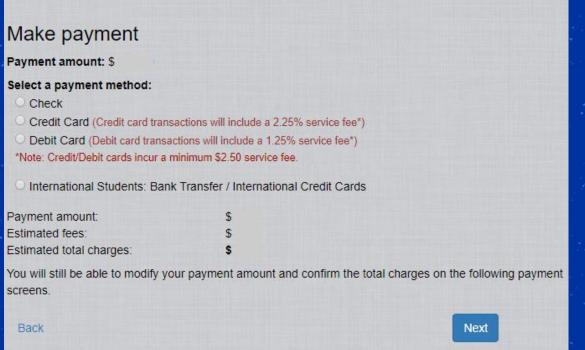
Photo Upload Instructions

Step 7: Payment

You will have the option to pay via three methods: Check (electronic checks only), credit card or debit card. *Please note the small service fee included for paying by card.*

Select your preferred method and click "Next" to continue to entering payment information.

Payment information screen appearance varies by payment method.



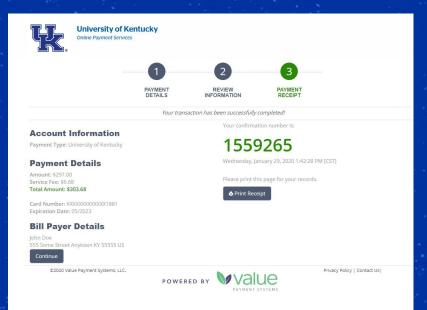
ou are submitting	g an eCheck payment for \$	297.00 п	odify			
nter your bank	k details:		YOUR NAME			001
ank Number	9-digit routing number	1	YOUR MAME ALOFESS CITY, STATE ZP ENT TO THE ORDER OF	DATE	s	95-4-120 95-44CH-00
onfirm Bank umber	confirm routing number		M&T Ba	nk		LARS
ccount Number			FOR	Do not in	clude check number	er.
onfirm Account umber			Bank Number			
ccount Holder	Name on check					

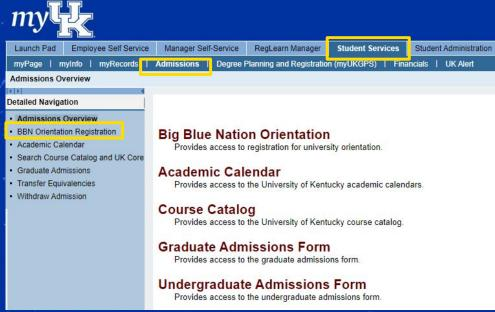
	1	2	3	
	PAYMENT DETAILS	REVIEW INFORMATION	PAYMENT RECEIPT	
payment amount will be applie	your University of Kentucky tuitio. Id to all credit card transactions as all card based transactions. We a	nd a 1.25% service fee will be ap	plied to all debit card transact	ions. There is a minimum service
Account Informat	ion			
Payment Type: University of Ke	ntucky			
Payment Details				
Payment Amount: \$297.00				
Select Payment				
Method*	VISA MENT			
	VISA -			
	Expiration	Month* Expiration Yea	ar*	
Card Number *				
Card Number *	□	·	~	

Step 8: Confirmation

Once you have submitted payment, you will see a payment receipt verifying your registration for the selected orientation.

No email is automatically sent, but you can verify your preferred date by returning to the registration link from myUK. Your registered date will display when you click the link.





Congratulations!

You've taken a big step toward becoming a Wildcat! We look forward to seeing you at your BBN Orientation!



Congratulations!

You've taken a big step toward becoming a Wildcat! We look forward to seeing you at your Merit Day!

